
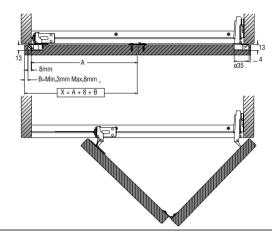
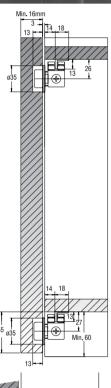
## **SF-16 D**

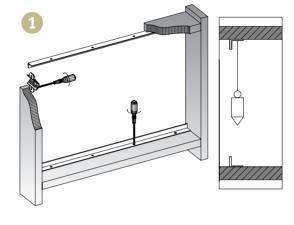
## PARA HOJAS PLEGABLES DE HASTA **16** KG DE PESO POR PAR FOR FOLDING DOORS OF UP TO 16 KG WEIGHT PER PAIR POUR PORTES PLIANTES D'UN POIDS ALL ANT JUSQU'À 16 KG PAR PAIRE

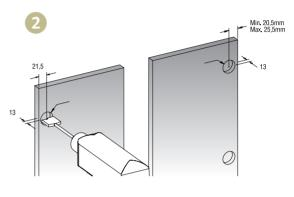


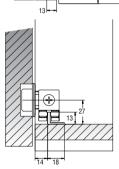


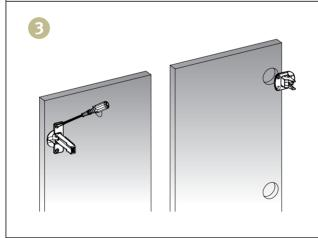


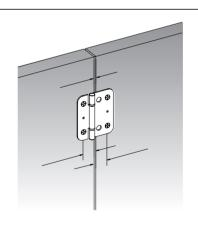












Características técnicas Technical characteristics Caractéristiques techniques

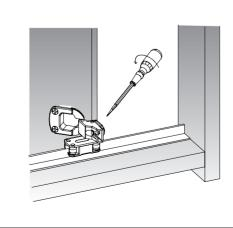


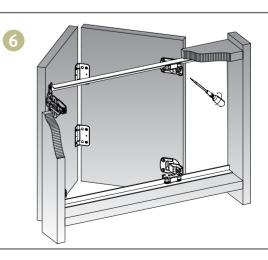


5












UNSCREW THE STUD








TAKE THE ROLLER AND THE SCREW SHOWN IN THE PICTURE



PLACE THE ROLLER BEHIND THE "WING" OF THE HINGE AND INSERT THE SCREW FROM BEHIND



SAME AS PREVIOUS STEP, SEEN FROM BEHIND



SAME AS PREVIOUS STEP, SEEN FROM ABOVE. TIGHTEN THE SCREW AS MUCH AS YOU CAN TO FIT THE HINGE TO THE ROLLER